Dermoscent
Animal Dermo-Cosmetics

Dermoscent® Essential 6 Spot-on:

A simple solution for animal skin health

Based on **Omega 3 /Omega 6 essential fatty acids** and carefully selected **essential oils**, **Essential 6 spot-on** is an easy-to-use formulation to obtain **durable results** within 4 weeks.

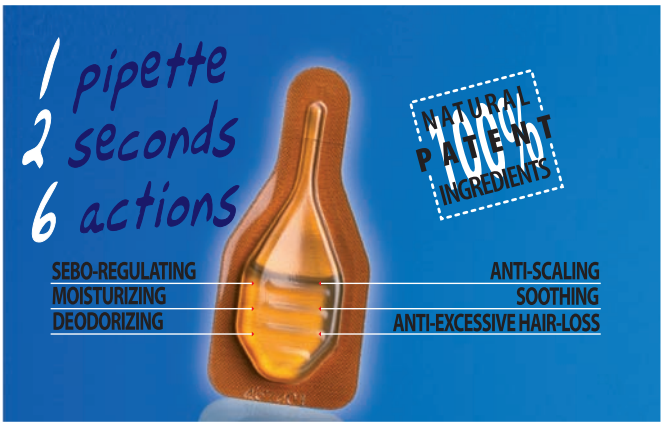

Actions of Essential 6 Spot-on

- Improves **SKIN HYDRATION**
- Improves **SKIN BARRIER FUNCTION**
- Reduces **SEBORRHEA, SCALING and BAD ODOUR**

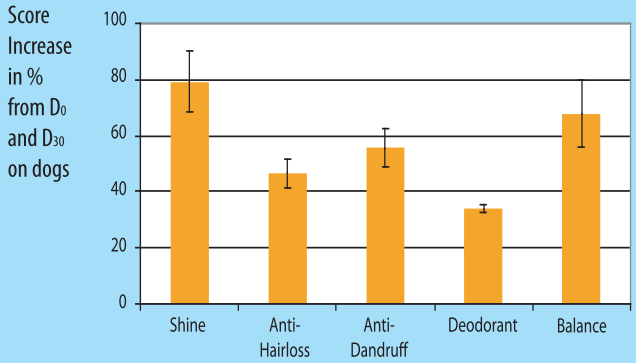

Efficacy of Dermoscent® Essential 6 Spot-on.
International clinical trials: 55 dogs.

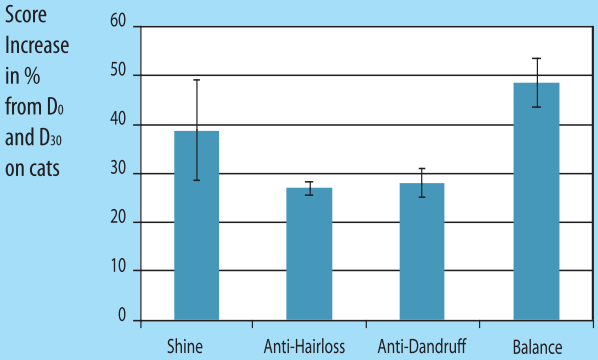

Efficacy of Dermoscent® Essential 6 Spot-on.
International clinical trials: 30 cats.

After only one month of treatment, the use of **ESSENTIAL 6** spot-on significantly improves cosmetological aspects of dogs and cats. These results suggest that the use of **ESSENTIAL 6** spot-on with anti-seborrheic properties is of an obvious interest in the treatment of all kerato-seborrheic skin disorders as well as helpful as an adjuvant care in skin diseases related to impaired skin barrier function.

Bibliography:
A ALTOKORTEK, Improvement of skin barrier function during treatment of atopic dermatitis. J Amer Acad Dermatol.1995,33:969-772.
BENSIGNOR E, BORDEAU W, The use of a spot-on composed of unsaturated fatty acids & essential oils for treating kerato-seborrheic disorders: open study. IDV N°10, July 2005, 24-28.
CAMPBELL KL, KIRKWOOD AR, Effect of topical oils on transepidermal water loss in dogs with seborrhea sicca. Advances in Veterinary Dermatology, 2nd Ed, 1993, p157.
CARLOTTI DN, BENSIGNORE, Management of keratoseborrheic disorders. Eur J Comp Anim, 2002, 12, 123-132.
GEHRING W, BOPP R, RIPPKE F, GLOOR M, Effect of topically applied evening primrose oil on epidermal barrier function in atopic dermatitis as a function of vehicle. Arzneimittelforschung. 1999, 49: 635-42.
JAMOTEAU A, BENSIGNOR E, The use of a spot-on composed of polyunsaturated fatty acids & essential oils for the control of kerato-seborrheic disorders of cats: open study. IDV N°17, 2007, 24-27.
WERNERLINDEY, Dry skin in atopic dermatitis. Acta Dermatol. Venereol. (Stockholm), 1992, suppl.177, 9-13.

Ldca Laboratoire de Dermo-Cosmétique Animale

Technopole Castres/Mazamet- ZA Le Causse - 81100 Castres – France
Tel :+33 5 63 73 51 11 – Fax : + 33 5 63 35 64 04 / 05 63 62 10 96 (DG)
Siret 448 582 932 00027 - APE 245C TVA CEE : FR05448582932
Site : www.dermoscent.com